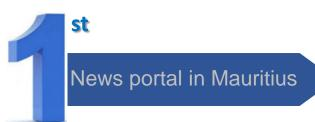
Digital Dashboard - March 2019



*as at 2nd April 2019



Likes on Facebook



Number of Likes per week



*As at 2nd April 2019



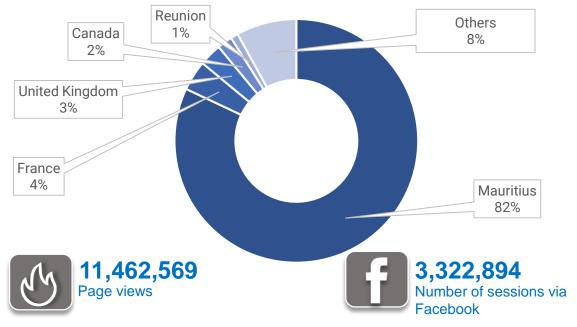
156,002 Downloads of the L'Express app



21,351 Subscribers to the newsletter

lexpress.mu

Sessions by country





6,045,212



4,343,732 Number of sessions via mobile

<u>alslvideo</u>



6,912,427 Total Views YouTube & Facebook



1,206,617 Views on Facebook



5,705,710 Views on YouTube

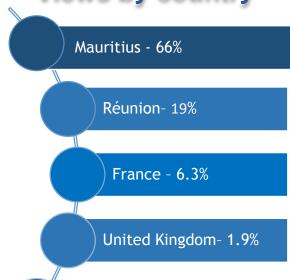


55,401 Users engagement



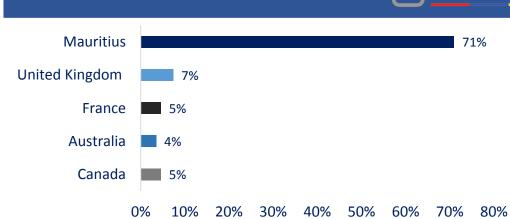
2:01 Average view duration

Views by country



Australia - 0.8%

*As at 31st March 2019





21,766 Total number of listens





